

NV780MR

Installation Manual V1.0

Wireless Dual Side-View Anti-Mask Outdoor Detector



General Description

The NV780MR is a wireless dual, independent, side-by-side view Passive Infrared (PIR) motion detector with dual anti-mask in a single housing, providing boundary protection. Covering approximately 24m / 78 ft. (12m / 39 ft. on each side) and configurable to report either as a single unit with two sides reporting as a single zone output or as a dual unit with each side reporting as a separate zone input.

Installing the NV780MR

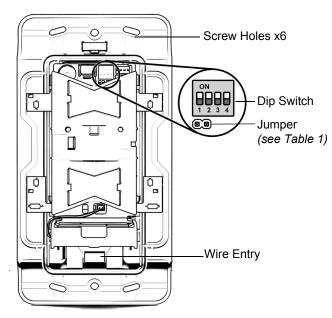


Figure 1 : Front View - Open Cover

Minimum Recommended Installation Distance: At least 40 cm/ 15.7 in. from the protected area (door, window, etc.)

Anti-Mask Calibration

The anti-mask will only calibrate after the tamper is closed. The NV780MR performs anti-mask calibration for up to 40 seconds, indicated by flashing red / green LEDs until completed. On completion, the LEDs shut off. If the buzzer is set to ON, three beeps signal that calibration is complete.

IMPORTANT: During calibration, no objects should be within 2m / 6 ft. of the anti-mask field of view (on both sides of the detector).

Dip Switch Settings

	Table 1	
DIP SWITCH	OFF	ON (DEFAULT)
1. RF MHz	868	433
2. BUZZER /	OFF	ON
ANTI-MASK	Anti-mask and	(Buzzer on for 3
	Buzzer disabled	minutes after tamper
		open)
3. SENSITIVITY	LOW	HIGH
4. ZONE	DUAL	SINGLE
JUMPER: LED	OFF	ON

Power-Up Sequence Indication

- LED: Both left and right LEDs blink red for five seconds.
- Buzzer Switch ON:
- Single Mode: One tone beeping for five seconds.
- Dual Mode: Alternate tone beeping for five seconds.
- Anti-mask calibration can take up to 40 seconds, red / green flashing if Buzzer is ON; three beeps indicates completion.

Alarm

- LED: Red LED indication on the relevant side(s) for three seconds.
- · Buzzer Switch ON:
 - Single Mode: Same tone for either side detection.
 - · Dual Mode: Each side has its own tone.

Anti-Mask Detection

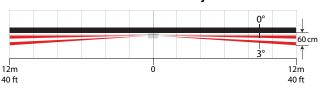
- An Anti-mask alarm will be generated 75 seconds after detecting a blocking object (EN regulation requires a minimum detection of 90 - 180 seconds for generating an antimask alarm).
- LED: Flashes orange rapidly (pre-alarm state) and then flashes when in alarm.
- If Buzzer is ON: buzzer beeps for 3 seconds.

NOTE: The anti-mask relay is open during anti-mask detection.

Beam Patterns

Beam Range Adjustment 3-5 m* 12m 3-5 m* 0 3-5 m* 12m 40 ft 10-16 ft 40 ft

Horizontal Beam Adjustment





^{*} Depends on installation height and environment. Test recommended.

Adjusting the Beam Range

Adjust the beam range by shifting the lower lens up and down:. Hold the cover in the UP position and slide the plastic tab in the lower lens up or down on the side you wish to adjust, until the module is aligned in the desired position. Align the top of the tab with the required angle of the beam (Figure 2):

 $0^{\circ} = 12m$

5°= 10.5m

10° = 7.5m

 $15^{\circ} = 5.25 \text{m}$

 $20^{\circ} = 3m - 5m$

Once adjusted, lock into place by pushing the tab into the slot.

Adjusting the Horizontal Beam

Beams (on either side of the module) are projected parallel to the wall (default). The beams can be adjusted to project 3º horizontally from the wall, distancing the beam 60 cm / 24 in. from the wall in order to avoid detection of unwanted objects next to the module (Figure 2).

To adjust the beams in relation to the wall, identify the side needing adjustment, and slide the lens tray in or out of the detector to the required position:

- **0°** Slide the lens tray until it is flush with the top edge of the lens holder.
- **3°** Slide the lens tray until it is flush with the bottom edge of the lens holder.

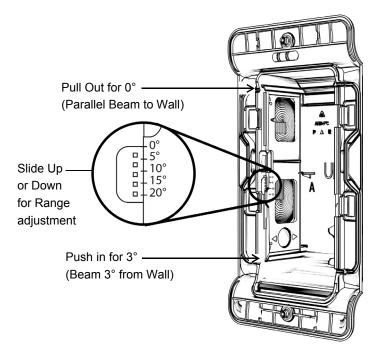


Figure 2 : Beam Adjustment



Technical Specifications

•		
Sensor	4x dual low noise rectangular elements	
Lens	2nd gen., flat, 2x dual beam, 1.7" focal point, narrow beam long-range Fresnel lens	
Processing	Digital APSP / Digital temperature compensation	
Startup Time	25 seconds	
Detection Speed	0.2m / sec 4m/sec. (0.6 ft/sec 13.1 ft /sec.)	
Power Input	4.5Vdc = 3 x1.5VDC AA Alkaline batteries	
Battery Life	3 years (LED and Buzzer off)	
Low Battery	3.4V	
Coverage	Bi-directional, independent, 2 x 3m to 12m (10 ft. to 39 ft.) at 1.5m / 4.9 ft. height	
PET Immunity	Up to 40 kg (90 lb) - minimum 1.5m / 4.9 ft installation height	
Anti- Mask	Active IR detection for blocking 10 cm up to 30 cm and sprayed liquid	
Alarm Indicator	2x red LED for 3 seconds + buzzer	
Anti-Tamper Switch	N.C. 28 Vdc, 0.15A	
Operating Temperature	-35°C to +50°C / -31°F to +122°F	
Outdoor Protection	IP54	
Humidity	95% max.	
RF Frequency	Dual Band: 433.92 MHz/ 868.35 MHz IMPORTANT: For US and Canada, only 433.92 MHz is used	
RF Immunity	Complies with EN 50130-4: 10V / m 80 MHz to 2.7 GHz	
Compatibility	RTX3 and Magellan systems	
Dimensions	L 8.35 in. x W 4.46 in. x D 2.7 in. (21.2 cm x 1.21 cm x 6.8 cm)	
Weight	450 gr/ 0.99 lb. (with batteries)	
Certifications	EN 50131-2-2, Security Grade 2, EN 50130-5 Environmental Class IVA EN 50131-6 Type C	











Warranty: For complete warranty information on this product please refer to the Limited Warranty Statement found on the website: www.paradox.com/terms or contact your local distributor. © 2017 Paradox Security Systems (Bahamas) Ltd. All rights reserved. Specifications may change without prior notice.

Patents: One or more of the following US patents may apply: 7046142, 6215399, 6111256, 6104319, 5920259, 5886632, 5721542, 5287111, and RE39406 and other pending patents may apply. Canadian and international patents may also apply.